

SIRIUS

2 BEDROOM, 2 BATHROOM

914 sq. ft.



Room Dimensions

Kitchen/Dining	10' 7" x 11' 3"
2 Living Room	13' 1" x 11' 7"
3 Bathroom	9' 4" x 5' 5"
4 Bedroom	10'6" x 11'7"
5 Walk-in Closet	7' 9" x 5' 2"

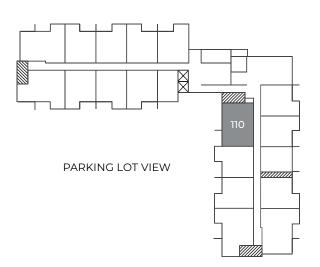
6 Ensuite	8' 4" x 8' 2"
7 Bedroom	11' 7" x 12' 2"
B Laundry	4' 1" x 4' 6"
Balcony	13' x 6'



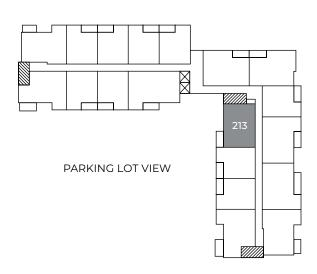
Floor One

Floor Two

SOUTH CARRIAGE ROAD VIEW



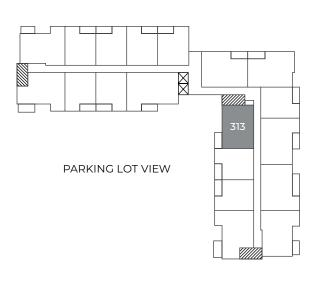
SOUTH CARRIAGE ROAD VIEW



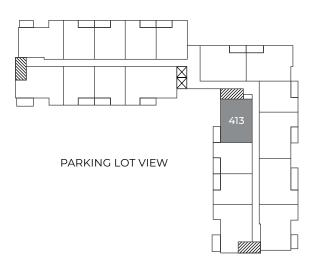
Floor Three

Floor Four

SOUTH CARRIAGE ROAD VIEW



SOUTH CARRIAGE ROAD VIEW



Please note, all floor plans and photos are provided for illustrative purposes only. ALL MEASUREMENTS ARE APPROXIMATE. Actual layouts and finishes may be different than shown and could vary in size and scale.





AURORA

2 BEDROOM, 2 BATHROOM*

975 – 994 sq. ft.



*Corner Unit

Room Dimensions

Kitchen/Dining	10'7"×11'1"
2 Living Room	12'6" x 14'6"
3 Bathroom	10' 1" x 8'
4 Bedroom	11'7" x 15'5"

5 Walk-through Closet 7' 1" x 6' 5"

6 Ensuite	9' 9" x 7' 7"
7 Bedroom	11' 2" x 12' 6"
B Laundry	3' 1" x 3' 4"
Balcony	12' 6" x 6'

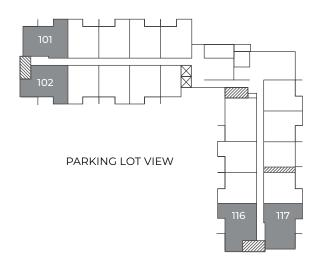


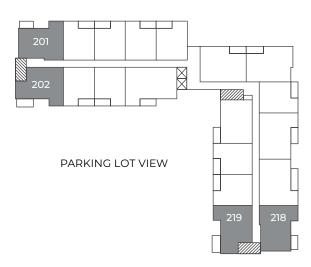
Floor One

Floor Two

SOUTH CARRIAGE ROAD VIEW





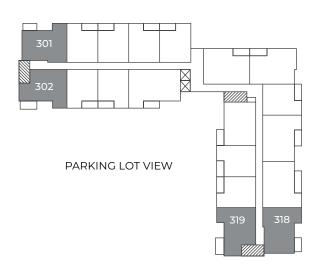


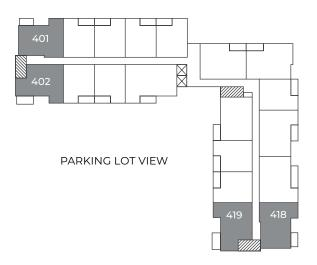
Floor Three

Floor Four

SOUTH CARRIAGE ROAD VIEW

SOUTH CARRIAGE ROAD VIEW





Please note, all floor plans and photos are provided for illustrative purposes only. ALL MEASUREMENTS ARE APPROXIMATE. Actual layouts and finishes may be different than shown and could vary in size and scale.





ORION

2 BEDROOM, 2 BATHROOM

982 sq. ft.



Room Dimensions

Kitchen/Dining	11' 1" x 9' 4"
2 Living Room	14' 6" x 11' 3"
3 Bathroom	5' 5" x 9' 1"
4 Bedroom	12' 3" x 15'
5 Walk-in Closet	7' 1" x 9'

6 Ensuite	12' 5" x 5' 9"
7 Bedroom	15' 2" x 11' 6"
8 Laundry	3' 8" x 3' 5"
9 Balcony	14' 6" x 6'

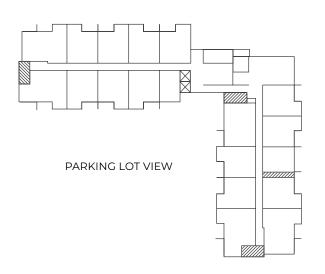


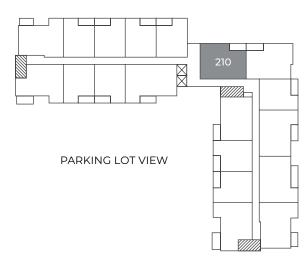
Floor One

Floor Two

SOUTH CARRIAGE ROAD VIEW





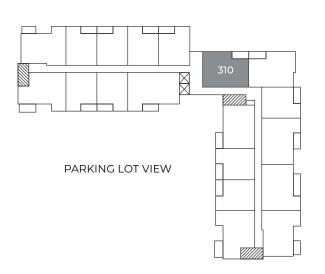


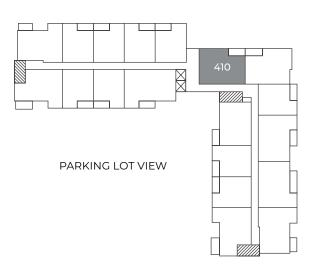
Floor Three

Floor Four

SOUTH CARRIAGE ROAD VIEW







Please note, all floor plans and photos are provided for illustrative purposes only. ALL MEASUREMENTS ARE APPROXIMATE. Actual layouts and finishes may be different than shown and could vary in size and scale.

